# Quality ID #394: Immunizations for Adolescents

#### 2024 COLLECTION TYPE:

MIPS CLINICAL QUALITY MEASURES (CQMS)

#### **MEASURE TYPE:**

**Process** 

### **DESCRIPTION:**

The percentage of adolescents 13 years of age who had one dose of meningococcal vaccine (serogroups A, C, W, Y), one tetanus, diphtheria toxoids and acellular pertussis (Tdap) vaccine, and have completed the Human Papillomavirus (HPV) vaccine series by their 13th birthday.

### **INSTRUCTIONS:**

This measure is to be submitted a minimum of <u>once per performance period</u> for patients seen during the performance period. There is no diagnosis associated with this measure. Performance for this measure is not limited to the performance period. This measure may be submitted by Merit-based Incentive Payment System (MIPS) eligible clinicians who perform the quality actions described in the measure based on services provided and the measure-specific denominator coding.

#### This measure will be calculated with 4 performance rates:

- 1) Patients who had one dose of meningococcal vaccine (serogroups A, C, W, Y), on or between the patient's 11th and 13th birthdays
- 2) Patients who had one tetanus, diphtheria toxoids and acellular pertussis vaccine (Tdap) on or between the patient's 10th and 13th birthdays
- 3) Patients who have completed the HPV vaccine series with different dates of service on or between the patient's 9th and 13th birthdays
- 4) All patients who are compliant for Meningococcal (serogroups A, C, W, Y), Tdap and HPV during the specified timeframes

For accountability reporting in the CMS MIPS program, the rate for Submission Criteria 4 is used for performance.

**NOTE:** Patient encounters for this measure conducted via telehealth (including but not limited to encounters coded with GQ, GT, 95, POS 02, POS 10) are allowable.

### **Measure Submission Type:**

Measure data may be submitted by individual MIPS eligible clinicians, groups, or third-party intermediaries. The listed denominator criteria are used to identify the intended patient population. The numerator options included in this specification are used to submit the quality actions as allowed by the measure. The quality data codes listed do not need to be submitted by MIPS eligible clinicians, groups, or third-party intermediaries that utilize this modality for submissions; however, these codes may be submitted for those third-party intermediaries that utilize Medicare Part B claims data. For more information regarding Application Programming Interface (API), please refer to the Quality Payment Program (QPP) website.

# **DENOMINATOR (SUBMISSION CRITERIA FOR ALL RATES):**

Adolescents who turn 13 years of age during the measurement period

**DENOMINATOR NOTE:** The same denominator is used for all rates.

#### **Denominator Criteria (Eligible Cases):**

Patients who turn 13 years of age during the measurement period

AND

**Patient encounter during the performance period (CPT or HCPCS):** 99202, 99203, 99204, 99205, 99211, 99212, 99213, 99214, 99215, 99341, 99342, 99344, 99345, 99347, 99348, 99349, 99350, G0402

AND NOT

**DENOMINATOR EXCLUSION:** 

Patients who use hospice services any time during the measurement period: G9761

# **NUMERATOR (SUBMISSION CRITERIA 1):**

Adolescents who had one dose of meningococcal vaccine (serogroups A, C, W, Y), on or between the patient's 11th and 13th birthdays

**Numerator Options:** 

Performance Met: Patient had one dose of meningococcal vaccine

(serogroups A, C, W, Y) on or between the patient's 11th and 13th birthdays (**G9414**)

OR

**Denominator Exception:** Patient had anaphylaxis due to the meningococcal

vaccine any time on or before the patient's 13th

birthday (M1160)

<u>OR</u>

Performance Not Met: Patient did not have one dose of meningococcal

vaccine (serogroups A, C, W, Y), on or between the

patient's 11th and 13th birthdays (G9415)

# **NUMERATOR (SUBMISSION CRITERIA 2):**

Adolescents who had one tetanus, diphtheria toxoids and acellular pertussis vaccine (Tdap) on or between the patient's 10th and 13th birthdays

**Numerator Options:** 

Performance Met: Patient had one tetanus, diphtheria toxoids and

acellular pertussis vaccine (Tdap) on or between the

patient's 10th and 13th birthdays (G9416)

OR

**Denominator Exception:** Patient had anaphylaxis due to the tetanus,

diphtheria or pertussis vaccine any time on or before the patient's 13th birthday (M1161)

<u>OR</u>

**Denominator Exception:** Patient had encephalitis due to the tetanus,

diphtheria or pertussis vaccine any time on or before the patient's 13th birthday (M1162)

OR

Performance Not Met: Patient did not have one tetanus, diphtheria toxoids

and acellular pertussis vaccine (Tdap) on or between

the patient's 10th and 13th birthdays (G9417)

# **NUMERATOR (SUBMISSION CRITERIA 3):**

Adolescents who completed the HPV vaccine series on or between the patient's 9th and 13th birthdays

**Numerator Options:** 

Performance Met: Patient had at least two HPV vaccines (with at least

146 days between the two) OR three HPV vaccines on

or between the patient's 9th and 13th birthdays

(G9762)

OR

**Denominator Exception:** Patient had anaphylaxis due to the HPV vaccine any

time on or before the patient's 13th birthday (M1163)

<u>OR</u>

Performance Not Met: Patient did not have at least two HPV vaccines (with at

least 146 days between the two) OR three HPV vaccines on or between the patient's 9th and 13th

birthdays (G9763)

### **NUMERATOR (SUBMISSION CRITERIA 4):**

Adolescents who are numerator compliant for Rates 1, 2 and 3

# **RATIONALE:**

Adolescent immunization rates have historically lagged behind early childhood immunization rates in the United States. In 2000, the American Academy of Pediatrics (AAP) reported that 3 million adolescents failed to receive at least one recommended vaccination. Low immunization rates among adolescents have the potential to cause outbreaks of preventable diseases and to establish reservoirs of disease in adolescents that can affect other populations including infants, the elderly, and individuals with chronic conditions. Immunization recommendations for adolescents have changed in recent years. In addition to assessing for immunizations that may have been missed, there are new vaccines targeted specifically to adolescents.

This measure follows the Centers for Disease Control and Prevention (CDC) Advisory Committee on Immunization Practices (ACIP) guidelines for immunizations.

#### **CLINICAL RECOMMENDATION STATEMENTS:**

Receiving recommended vaccinations is the best defense against vaccine-preventable diseases. However, as children get older, the protection they received from some of their childhood vaccinations begins to wear off and they need booster shots. Adolescents are also at risk for vaccine-preventable diseases (e.g., meningococcal meningitis) that are not typically vaccinated against as children.

The tetanus, diphtheria toxoids, and acellular pertussis (Tdap) vaccine is given to adolescents as a booster shot to increase the protection they received in childhood vaccinations. Diphtheria, tetanus, and pertussis are serious diseases that can cause life-threatening illnesses. Diphtheria can cause breathing difficulties, heart problems, nerve damage, pneumonia, and even death. Tetanus can cause seizures and severe muscle spasms strong enough to cause bone fractures of the spine, and causes death in 30 to 40 percent of cases. Pertussis can cause severe coughing spells that can interfere with breathing, as well as pneumonia, long-lasting bronchitis, seizures, brain damage, and death.

Meningococcal disease occurs when the protective membranes covering the brain and spinal cord become infected and swell, and can cause serious complications, such as brain damage, hearing loss, or learning disabilities.

Meningococcal disease is caused by the bacterium Neisseria meningitides, or meningococcus, and is the leading cause of bacterial meningitis in the United States (U.S.).

A meningococcal infection can spread quickly, killing an otherwise healthy adolescent in 48 hours. Although not all cases of meningococcal disease progress into meningitis, 15 percent of the cases that do progress result in death.

Each year, many adolescents miss their recommended vaccinations, leaving them needlessly vulnerable to disease, suffering and death.

Vaccine-preventable diseases are expensive for society as a whole, costing more than \$10 billion in direct medical costs and indirect societal costs.

In 2012, pertussis outbreaks were reported in a majority of states, with more than 32,000 cases and 16 deaths.

Outbreaks can occur in workplaces, schools, and homes, and can result in physical, economic, and social costs.

Bacterial meningitis remains a major global health threat, with an estimated 500,000 cases reported worldwide each year, accounting for at least 50,000 deaths. According to preliminary data, meningitis was responsible for 606 deaths in the U.S. in 2011.

Vaccines are a safe and effective way to protect adolescents against potentially deadly diseases and help them develop into healthy adults. Vaccines can protect their family and their community as well.

#### **COPYRIGHT:**

Physician Performance Measure (Measures) and related data specifications were developed by the National Committee for Quality Assurance (NCQA). These performance Measures are not clinical guidelines and do not establish a standard of medical care, and have not been tested for all potential applications.

NCQA makes no representations, warranties or endorsements about the quality of any organization or clinician who uses or reports performance measures. NCQA has no liability to anyone who relies on measures and specifications or data reflective of performance under such measures and specifications.

The Measures are copyrighted but can be reproduced and distributed, without modification, for noncommercial purposes (e.g., use by healthcare providers in connection with their practices). Commercial use is defined as the sale, licensing, or distribution of the Measures for commercial gain, or incorporation of the Measures into a product or service that is sold, licensed or distributed for commercial gain. All commercial uses or requests for alteration of the measures and specifications must be approved by NCQA and are subject to a license at the discretion of NCQA. NCQA is not responsible for any use of the Measures. © 2023 NCQA. All Rights Reserved.

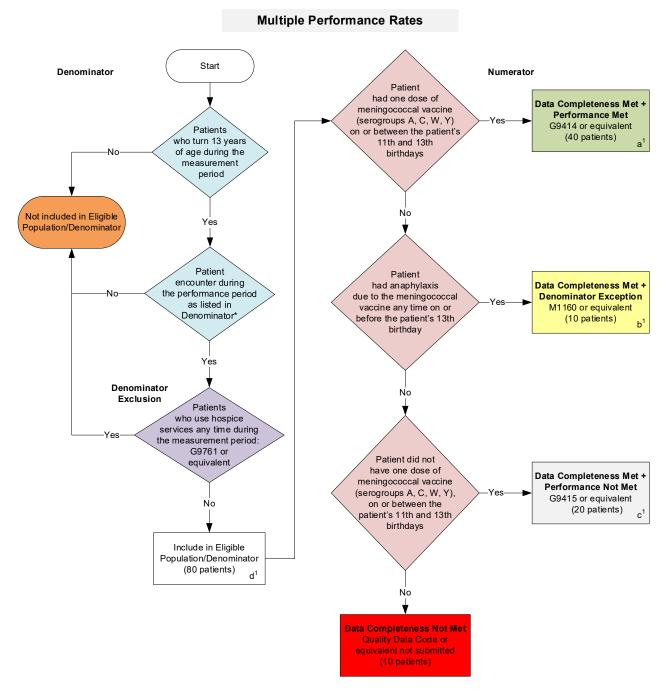
# THE MEASURES AND SPECIFICATIONS ARE PROVIDED "AS IS" WITHOUT WARRANTY OF ANY KIND.

Limited proprietary coding is contained in the Measure specifications for user convenience. Users of proprietary code sets should obtain all necessary licenses from the owners of the code sets. NCQA disclaims all liability for use or accuracy of any CPT or other codes contained in the specifications.

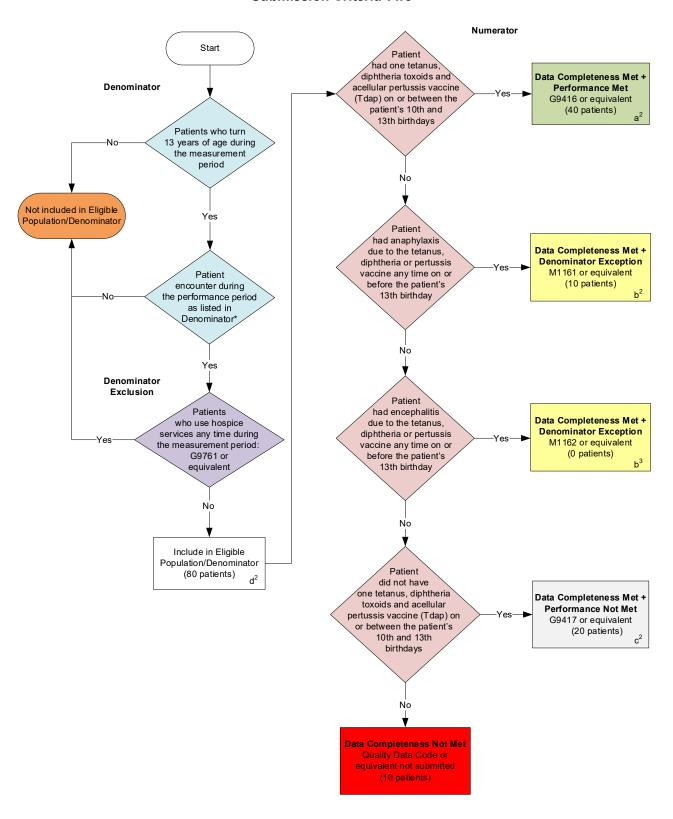
CPT® contained in the Measure specifications is copyright 2004-2023 American Medical Association. LOINC® copyright 2004-2023 Regenstrief Institute, Inc. This material contains SNOMED Clinical Terms® (SNOMED CT®) copyright 2004-2023 International Health Terminology Standards Development Organisation. ICD-10 copyright 2023 World Health Organization. All Rights Reserved.

# 2024 Clinical Quality Measure Flow for Quality ID #394: Immunizations for Adolescents Submission Criteria One

Disclaimer: Refer to the measure specification for specific coding and instructions to submit this measure.

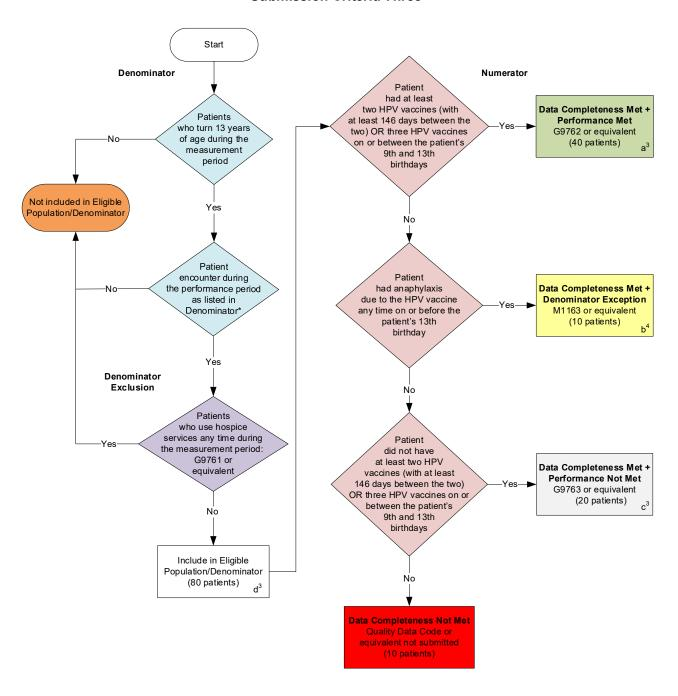


#### **Submission Criteria Two**

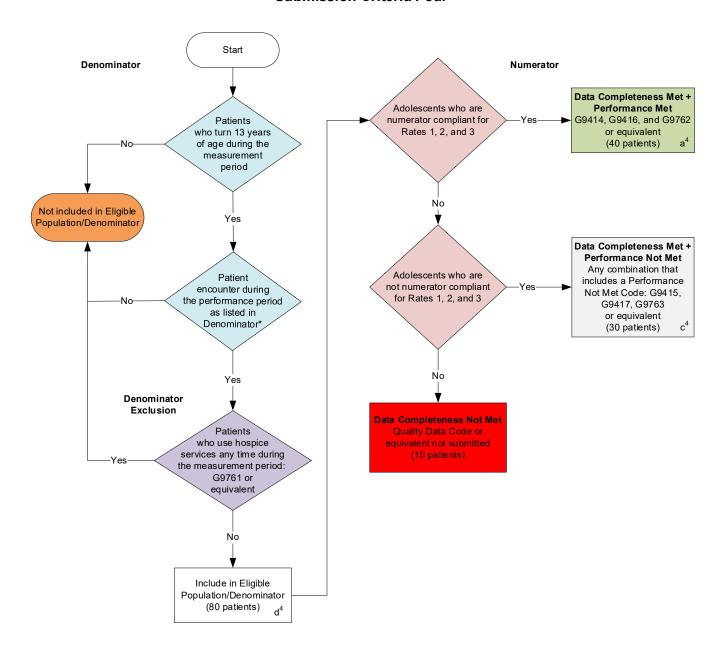


Page 6 of 17

#### **Submission Criteria Three**



# **Submission Criteria Four**



# SAMPLE CALCULATIONS: SUBMISSION CRITERIA ONE Data Completeness= Performance Met (a¹=40 patients) + Denominator Exception (b¹=10 patients) + Performance Not Met (c¹=20 patients) = 70 patients = 87.50% Eligible Population / Denominator (d¹=80 patients) = 40 patients = 66.67% Performance Rate= Performance Met (a¹=40 patients) = 40 patients = 66.67% Data Completeness Numerator (70 patients) - Denominator Exception (b¹=10 patients) = 60 patients

SAMPLE CALCULATIONS: SUBMISSION CRITERIA THREE

Data Completeness =
Performance Met (a³=40 patients) + Denominator Exception (b⁴=10 patients) + Performance Not Met (c³=20 patients)

Eligible Population / Denominator (d³=80 patients) = 70 patients = 87.50%

Performance Rate =
Performance Met (a³=40 patients) = 40 patients = 66.67%

Data Completeness Numerator (70 patients) - Denominator Exception (b⁴=10 patients) = 60 patients

SAMPLE CALCULATIONS: SUBMISSION CRITERIA FOUR
Data Completeness=
Performance Met ( $a^4$ =40 patients) + Performance Not Met ( $c^4$ =30 patients) = 70 patients = 87.50%
Eligible Population / Denominator (d <sup>4</sup> =80 patients) = 80 patients
Performance Rate=
<u>Performance Met (a<sup>4</sup>=40 patients)</u> = 60 patients = <b>85.71</b> %
Data Completeness Numerator (70 patients) = 70 patients

<sup>\*</sup>See the posted measure specification for specific coding and instructions to submit this measure.

NOTE: Submission Frequency: Patient-Process

CPT only copyright 2023 American Medical Association. All rights reserved.

The measure diagrams were developed by CMS as a supplemental resource to be used in conjunction with the measure specifications. They should not be used alone or as a substitution for the measure specification.

v8

# 2024 Clinical Quality Measure Flow Narrative for Quality ID #394: Immunizations for Adolescents

**Disclaimer:** Refer to the measure specification for specific coding and instructions to submit this measure.

# **Multiple Performance Rates**

#### **Submission Criteria One:**

- 1. Start with Denominator
- 2. Check Patients who turn 13 years of age during the measurement period:
  - a. If Patients who turn 13 years of age during the measurement period equals No, do not include in Eligible Population/Denominator. Stop processing.
  - b. If Patients who turn 13 years of age during the measurement period equals Yes, proceed to check Patient encounter during the performance period as listed in Denominator\*.
- 3. Check Patient encounter during the performance period as listed in Denominator\*:
  - a. If Patient encounter during the performance period as listed in Denominator\* equals No, do not include in Eligible Population/Denominator. Stop processing.
  - b. If Patient encounter during the performance period as listed in Denominator\* equals Yes, proceed to check Patients who use hospice services any time during the measurement period.
- 4. Check Patients who use hospice services any time during the measurement period:
  - a. If *Patients who use hospice services any time during the measurement period* equals Yes, do not include in *Eligible Population/Denominator*. Stop processing.
  - b. If Patients who use hospice services any time during the measurement period equals No, include in Eligible Population/Denominator.
- 5. Denominator Population:
  - Denominator Population is all Eligible Patients in the Denominator. Denominator is represented as Denominator in the Sample Calculation listed at the end of this document. Letter d¹ equals 80 patients in the Sample Calculation.
- Start Numerator
- 7. Check Patient had one dose of meningococcal vaccine (serogroups A, C, W, Y) on or between the patient's 11th and 13th birthdays:
  - a. If Patient had one dose of meningococcal vaccine (serogroups A, C, W, Y) on or between the patient's 11th and 13th birthdays equals Yes, include in Data Completeness Met and Performance Met.
    - Data Completeness Met and Performance Met letter is represented as Data Completeness and Performance Rate in the Sample Calculation listed at the end of this document. Letter a<sup>1</sup> equals 40 patients in the Sample Calculation.
  - b. If Patient had one dose of meningococcal vaccine (serogroups A, C, W, Y) on or between the patient's 11th and 13th birthdays equals No, proceed to check Patient had anaphylaxis due to the meningococcal vaccine any time on or before the patient's 13<sup>th</sup> birthday.

- 8. Check Patient had anaphylaxis due to the meningococcal vaccine any time on or before the patient's 13<sup>th</sup> birthday:
  - a. If Patient had anaphylaxis due to the meningococcal vaccine any time on or before the patient's 13<sup>th</sup> birthday equals Yes, include in Data Completeness Met and Denominator Exception.
    - Data Completeness Met and Denominator Exception letter is represented as Data Completeness and Performance Rate in the Sample Calculation listed at the end of this document. Letter b¹ equals 10 patients in the Sample Calculation.
  - b. If Patient had anaphylaxis due to the meningococcal vaccine any time on or before the patient's 13<sup>th</sup> birthday equals No, proceed to check Patient did not have one dose of meningococcal vaccine (serogroups A, C, W, Y) on or between the patient's 11th and 13th birthdays.
- 9. Check Patient did not have one dose of meningococcal vaccine (serogroups A, C, W, Y) on or between the patient's 11th and 13th birthdays:
  - a. If Patient did not have one dose of meningococcal vaccine (serogroups A, C, W, Y) on or between the patient's 11th and 13th birthdays equals Yes, include in the Data Completeness Met and Performance Not Met.
    - Data Completeness Met and Performance Not Met letter is represented as Data Completeness
      Rate in the Sample Calculation listed at the end of this document. Letter c¹ equals 20 patients
      in the Sample Calculation.
  - b. If Patient did not have one dose of meningococcal vaccine (serogroups A, C, W, Y) on or between the patient's 11th and 13th birthdays equals No, proceed to check Data Completeness Not Met.
- 10. Check Data Completeness Not Met:
  - If *Data Completeness Not Met*, the Quality Data Code or equivalent was not submitted. 10 patients have been subtracted from the Data Completeness Numerator in the Sample Calculation.

#### **Sample Calculations: Submission Criteria One:**

Data Completeness equals Performance Met (a¹ equals 40 patients) plus Denominator Exception (b¹ equals 10 patients) plus Performance Not Met (c¹ equals 20 patients) divided by Eligible Population/Denominator (d¹ equals 80 patients). All equals 70 patients divided by 80 patients. All equals 87.50 percent.

Performance Rate equals Performance Met (a¹ equals 40 patients) divided by Data Completeness Numerator (70 patients) minus Denominator Exception (b¹ equals 10 patients). All equals 40 patients divided by 60 patients. All equals 66.67 percent.

\*See the posted measure specification for specific coding and instructions to submit this measure.

NOTE: Submission Frequency: Patient-Process

The measure diagrams were developed by CMS as a supplemental resource to be used in conjunction with the measure specifications. They should not be used alone or as a substitution for the measure specification.

### **Submission Criteria Two:**

1. Start with Denominator

- 2. Check Patients who turn 13 years of age during the measurement period:
  - a. If Patients who turn 13 years of age during the measurement period equals No, do not include in Eligible Population/Denominator. Stop processing.
  - b. If Patients who turn 13 years of age during the measurement period equals Yes, proceed to check Patient encounter during the performance period as listed in Denominator\*.
- 3. Check Patient encounter during the performance period as listed in Denominator\*:
  - a. If Patient encounter during the performance period as listed in Denominator\* equals No, do not include in Eligible Population/Denominator. Stop processing.
  - b. If Patient encounter during the performance period as listed in Denominator\* equals Yes, proceed to check Patients who use hospice services any time during the measurement period.
- 4. Check Patients who use hospice services any time during the measurement period:
  - a. If Patients who use hospice services any time during the measurement period equals Yes, do not include in Eligible Population/Denominator. Stop processing.
  - b. If Patients who use hospice services any time during the measurement period equals No, include in Eligible Population/Denominator.
- 5. Denominator Population:
  - Denominator Population is all Eligible Patients in the Denominator. Denominator is represented as Denominator in the Sample Calculation listed at the end of this document. Letter d<sup>2</sup> equals 80 patients in the Sample Calculation.
- 6. Start Numerator
- 7. Check Patient had one tetanus, diphtheria toxoids and acellular pertussis vaccine (Tdap) on or between the patient's 10th and 13th birthdays:
  - a. If Patient had one tetanus, diphtheria toxoids and acellular pertussis vaccine (Tdap) on or between the patient's 10th and 13th birthdays equals Yes, include in Data Completeness Met and Performance Met.
    - Data Completeness Met and Performance Met letter is represented as Data Completeness and Performance Rate in the Sample Calculation listed at the end of this document. Letter a<sup>2</sup> equals 40 patients in the Sample Calculation.
  - b. If Patient had one tetanus, diphtheria toxoids and acellular pertussis vaccine (Tdap) on or between the patient's 10th and 13th birthdays equals No, proceed to check Patient had anaphylaxis due to the tetanus, diphtheria or pertussis vaccine any time on or before the patient's 13th birthday.
- 8. Check Patient had anaphylaxis due to the tetanus, diphtheria or pertussis vaccine any time on or before the patient's 13th birthday:
  - a. If Patient had anaphylaxis due to the tetanus, diphtheria or pertussis vaccine any time on or before the patient's 13th birthday equals Yes, include in Data Completeness Met and Denominator Exception.
    - Data Completeness Met and Denominator Exception letter is represented as Data Completeness and Performance Rate in the Sample Calculation listed at the end of this document. Letter b<sup>2</sup> equals 10 patients in the Sample Calculation.

- b. If Patient had anaphylaxis due to the tetanus, diphtheria or pertussis vaccine any time on or before the patient's 13<sup>th</sup> birthday equals No, proceed to check Patient had encephalitis due to the tetanus, diphtheria or pertussis vaccine any time on or before the patient's 13<sup>th</sup> birthday.
- 9. Check Patient had encephalitis due to the tetanus, diphtheria or pertussis vaccine any time on or before the patient's 13th birthday:
  - a. If Patient had encephalitis due to the tetanus, diphtheria or pertussis vaccine any time on or before the patient's 13th birthday equals Yes, include in Data Completeness Met and Denominator Exception.
    - Data Completeness Met and Denominator Exception letter is represented as Data Completeness and Performance Rate in the Sample Calculation listed at the end of this document. Letter b<sup>3</sup> equals 0 patients in the Sample Calculation.
  - b. If Patient had encephalitis due to the tetanus, diphtheria or pertussis vaccine any time on or before the patient's 13<sup>th</sup> birthday equals No, proceed to check Patient did not have one tetanus, diphtheria toxoids and acellular pertussis vaccine on or between the patient's 10th and 13th birthdays.
- 10. Check Patient did not have one tetanus, diphtheria toxoids and acellular pertussis vaccine on or between the patient's 10th and 13th birthdays:
  - a. If Patient did not have one tetanus, diphtheria toxoids and acellular pertussis vaccine on or between the patient's 10th and 13th birthdays equals Yes, include in the Data Completeness Met and Performance Not Met.
    - Data Completeness Met and Performance Not Met letter is represented as Data Completeness in the Sample Calculation listed at the end of this document. Letter c<sup>2</sup> equals 20 patients in the Sample Calculation.
  - b. If Patient did not have one tetanus, diphtheria toxoids and acellular pertussis vaccine on or between the patient's 10th and 13th birthdays equals No, proceed to check Data Completeness Not Met.
- 11. Check Data Completeness Not Met:
  - If *Data Completeness Not Met*, the Quality Data Code or equivalent was not submitted. 10 patients have been subtracted from the Data Completeness Numerator in the Sample Calculation.

# Sample Calculations: Submission Criteria Two:

Data Completeness equals Performance Met (a² equals 40 patients) plus Denominator Exceptions (b² + b³ equals 10 patients) plus Performance Not Met (c² equals 20 patients) divided by Eligible Population/Denominator (d² equals 80 patients). All equals 70 patients divided by 80 patients. All equals 87.50 percent.

Performance Rate equals Performance Met ( $a^2$  equals 40 patients) divided by Data Completeness Numerator (70 patients) minus Denominator Exceptions ( $b^2 + b^3$  equals 10 patients). All equals 40 patients divided by 60 patients. All equals 66.67%.

\*See the posted measure specification for specific coding and instructions to submit this measure.

NOTE: Submission Frequency: Patient-Process

The measure diagrams were developed by CMS as a supplemental resource to be used in conjunction with the measure specifications. They should not be used alone or as a substitution for the measure specification.

# **Submission Criteria Three:**

- 1. Start with Denominator
- 2. Check Patients who turn 13 years of age during the measurement period:
  - a. If Patients who turn 13 years of age during the measurement period equals No, do not include in Eligible Population/Denominator. Stop processing.
  - b. If Patients who turn 13 years of age during the measurement period equals Yes, proceed to check Patient encounter during the performance period as listed in Denominator\*.
- 3. Check Patient encounter during the performance period as listed in Denominator\*:
  - a. If Patient encounter during the performance period as listed in Denominator\* equals No, do not include in Eligible Population/Denominator. Stop processing.
  - b. If Patient encounter during the performance period as listed in Denominator\* equals Yes, proceed to check Patients who use hospice services any time during the measurement period.
- 4. Check Patients who use hospice services any time during the measurement period:
  - a. If Patients who use hospice services any time during the measurement period equals Yes, do not include in Eligible Population/Denominator. Stop processing.
  - b. If Patients who use hospice services any time during the measurement period equals No, include in Eligible Population/Denominator.
- 5. Denominator Population:
  - Denominator Population is all Eligible Patients in the Denominator. Denominator is represented as Denominator in the Sample Calculation listed at the end of this document. Letter d<sup>3</sup> equals 80 patients in the Sample Calculation.
- 6. Start Numerator
- 7. Check Patient had at least two HPV vaccines (with at least 146 days between the two) OR three HPV vaccines on or between the patient's 9th and 13th birthdays:
  - a. If Patient had at least two HPV vaccines (with at least 146 days between the two) OR three HPV vaccines on or between the patient's 9th and 13th birthdays equals Yes, include in Data Completeness Met and Performance Met.
    - Data Completeness Met and Performance Met letter is represented as Data Completeness and Performance Rate in the Sample Calculation listed at the end of this document. Letter a<sup>3</sup> equals 40 patients in the Sample Calculation.
  - b. If Patient had at least two HPV vaccines (with at least 146 days between the two) OR three HPV vaccines on or between the patient's 9th and 13th birthdays equals No, proceed to check Patient had anaphylaxis due to the HPV vaccine any time on or before the patient's 13th birthday.
- 8. Check Patient had anaphylaxis due to the HPV vaccine any time on or before the patient's 13th birthday:
  - a. If Patient had anaphylaxis due to the HPV vaccine any time on or before the patient's 13<sup>th</sup> birthday equals Yes, include in Data Completeness Met and Denominator Exception.

- Data Completeness Met and Denominator Exception letter is represented as Data Completeness and Performance Rate in the Sample Calculation listed at the end of this document. Letter b<sup>4</sup> equals 10 patients in the Sample Calculation.
- b. If Patient had anaphylaxis due to the HPV vaccine any time on or before the patient's 13<sup>th</sup> birthday equals No, proceed to check Patient did not have at least two HPV vaccines (with at least 146 days between the two) OR three HPV vaccines on or between the patient's 9th and 13th birthdays.
- 9. Check Patient did not have at least two HPV vaccines (with at least 146 days between the two) OR three HPV vaccines on or between the patient's 9th and 13th birthdays:
  - a. If Patient did not have at least two HPV vaccines (with at least 146 days between the two) OR three HPV vaccines on or between the patient's 9th and 13th birthdays equals Yes, include in the Data Completeness Met and Performance Not Met.
    - Data Completeness Met and Performance Not Met letter is represented as Data Completeness
      Rate in the Sample Calculation listed at the end of this document. Letter c<sup>3</sup> equals 20 patients
      in the Sample Calculation.
  - b. If Patient did not have at least two HPV vaccines (with at least 146 days between the two) OR three HPV vaccines on or between the patient's 9th and 13th birthdays equals No, proceed to check Data Completeness Not Met.
- 10. Check Data Completeness Not Met:
  - If *Data Completeness Not Met*, the Quality Data Code or equivalent was not submitted. 10 patients have been subtracted from the Data Completeness Numerator in the Sample Calculation.

# **Sample Calculations: Submission Criteria Three:**

Data Completeness equals Performance Met (a³ equals 40 patients) plus Denominator Exception (b⁴ equals 10 patients) plus Performance Not Met (c³ equals 20 patients) divided by Eligible Population/Denominator (d³ equals 80 patients). All equals 70 patients divided by 80 patients. All equals 87.50 percent.

Performance Rate equals Performance Met (a³ equals 40 patients) divided by Data Completeness Numerator (70 patients) minus Denominator Exception (b⁴ equals 10 patients). All equals 40 patients divided by 60 patients. All equals 66.67 percent.

\*See the posted measure specification for specific coding and instructions to submit this measure.

NOTE: Submission Frequency: Patient-Process

The measure diagrams were developed by CMS as a supplemental resource to be used in conjunction with the measure specifications. They should not be used alone or as a substitution for the measure specification.

# **Submission Criteria Four:**

- 1. Start with Denominator
- 2. Check Patients who turn 13 years of age during the measurement period:
  - a. If Patients who turn 13 years of age during the measurement period equals No, do not include in Eligible Population/Denominator. Stop processing.

- b. If Patients who turn 13 years of age during the measurement period equals Yes, proceed to check Patient encounter during the performance period as listed in Denominator\*.
- 3. Check Patient encounter during the performance period as listed in Denominator\*:
  - a. If Patient encounter during the performance period as listed in Denominator\* equals No, do not include in Eligible Population/Denominator. Stop processing.
  - b. If Patient encounter during the performance period as listed in Denominator\* equals Yes, proceed to check Patients who use hospice services any time during the measurement period.
- 4. Check Patients who use hospice services any time during the measurement period:
  - a. If Patients who use hospice services any time during the measurement period equals Yes, do not include in Eligible Population/Denominator. Stop processing.
  - b. If Patients who use hospice services any time during the measurement period equals No, include in Eligible Population/Denominator.
- 5. Denominator Population:
  - Denominator Population is all Eligible Patients in the Denominator. Denominator is represented as Denominator in the Sample Calculation listed at the end of this document. Letter d<sup>4</sup> equals 80 patients in the Sample Calculation.
- 6. Start Numerator
- 7. Check Adolescents who are numerator compliant for Rates 1, 2, and 3:
  - a. If Adolescents who are numerator compliant for Rates 1, 2, and 3 equals Yes, include in the Data Completeness Met and Performance Met.
    - Data Completeness Met and Performance Met letter is represented as Data Completeness and Performance Rate in the Sample Calculation listed at the end of this document. Letter a<sup>4</sup> equals 40 patients in the Sample Calculation.
  - b. If Adolescents who are numerator compliant for Rates 1, 2, and 3 equals No, proceed to check Adolescents who are not numerator compliant for Rates 1, 2, and 3.
- 8. Check Adolescents who are not numerator compliant for Rates 1, 2, and 3:
  - a. If Adolescents who are not numerator compliant for Rates 1, 2, and 3 equals Yes, include in the Data Completeness Met and Performance Not Met.
    - Data Completeness Met and Performance Not Met letter is represented as Data Completeness in the Sample Calculation listed at the end of this document. Letter c<sup>4</sup> equals 30 patients in the Sample Calculation.
  - b. If Adolescents who are not numerator compliant for Rates 1, 2, and 3 equals No, proceed to check Data Completeness Not Met.
- 9. Check Data Completeness Not Met:
  - If *Data Completeness Not Met*, the Quality Data Code or equivalent was not submitted. 10 patients have been subtracted from the Data Completeness Numerator in the Sample Calculation.

# Sample Calculations: Submission Criteria Four:

Data Completeness equals Performance Met (a<sup>4</sup> equals 40 patients) plus Performance Not Met (c<sup>4</sup> equals 30 patients) divided by Eligible Population/Denominator (d<sup>4</sup> equals 80 patients). All equals 70 patients divided by 80 patients. All equals 87.50 percent.

Performance Rate equals Performance Met (a<sup>4</sup> equals 60 patients) divided by Data Completeness Numerator (70 patients). All equals 60 patients divided by 70 patients. All equals 85.71 percent.

\*See the posted measure specification for specific coding and instructions to submit this measure.

NOTE: Submission Frequency: Patient-Process

The measure diagrams were developed by CMS as a supplemental resource to be used in conjunction with the measure specifications. They should not be used alone or as a substitution for the measure specification.